

TRIMLESS LED OPTION

RECESSED Fixtures for Continuous Row Mount For Plaster or Drywall



Any of our Plaster / Drywall fixtures may be ordered in the Trimless configuration.

System

The *TRIMLESS* feature provides the best of both worlds. Minimal intrusion into the architectural space, incorporated with our patented reflector systems for maximum performance. Design allows ceiling/wall finish to end right at the edge of the lighted opening.

TYPE: CATALOG #:

TRIMLESS LED OPTION

RECESSED Fixtures for Continuous Row Mount For Plaster or Drywall

Specifications Recessed fixture which does not requir

Recessed fixture which does not require a trim to finish the ceiling opening. This option is available for all recessed plaster/drywall fixtures. A set back flange is provided around the perimeter of the fixture to allow for 5/8" gypsum board construction for -TLD models and 7/8" plaster for -TLP models. The fixture allows the ceiling finish to end right at the edge of the lighted opening for a clean construction appearance.

JOB:

TGIC polyester powder coated housing is made of 22 gauge CRS. All fluorescent fixtures are supplied standard with Luminaire Disconnect.

Options*

The following options are available for fixtures provided as

DRYWALL TRIMLESS.

Reflector Diffuse (Standard for most fixtures)

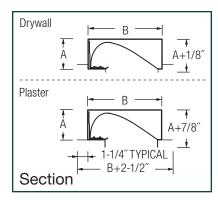
Stepped Diffuse Silver -ST

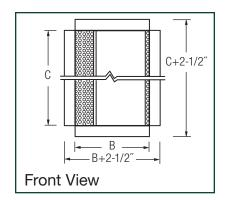
Painted White -W

(To eliminate a clear lamp image in Up light installations that may occur at certain viewing angles, we suggest you use a White or Stepped reflector, OR standard reflector with Frosted Mini Lens)

Lens Clear Lexan Mini Lens -ML

Frosted Lexan Mini Lens -MLF
Louver Diffuse Silver Parallel Blade -LV





A – Height of the recessed housing on the required Series catalog sheet.							
B – Width of the recessed housing on the required Series catalog sheet.							
C – Length of the recessed TRIMLESS housing. (SEE CHART)							
Sample:		Α		В		С	
AK Series	222W1WW-AK-35	3-1/2" Ht.	Χ	8-1/2"W	Χ	22-15/16" L	
AK Series TRIMLESS	222W1WW-AK-35-TLD	3-1/2" Ht.	Χ	8-1/2"W	Χ	24″L	

Chart for "C" Dimension	Length of TRIMLESS Fixture Housing			
	2' nominal	3' nominal	4' nominal	
AK, DL, DW Series Fixtures	C = 24"	C = 36"	C = 48"	
IW Series Fixtures	C = 22-15/16"		C = 46-15/16"	
VT Series	C = 23"			
All Series Fixtures less than 20° length $C = SAME$ length for Trimless				

Rough-in Dimensions:

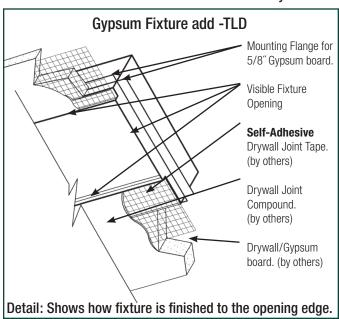
Individual Fixture = ("C" + 1/2") x ("B" + 1/2")

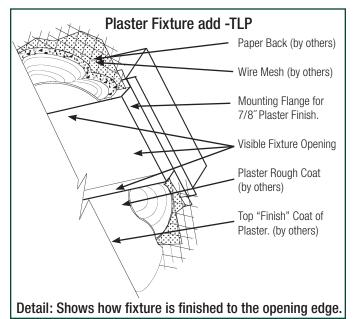
Continuous Row = (Length of row, add all "C" lengths + 1/2") x ("B" + 1/2")

To specify the TRIMLESS option, for any of our recessed plaster/drywall fixtures, simply add the following to our standard catalog number:

Drywall installations add -TLD

Plaster installations add -TLP





^{*} Options are only available if listed on the standard catalog cut.